# **RF Transformer**

#### $50\Omega$ 0.5 to 300 MHz

# TC4-1TG2+



Generic photo used for illustration purposes only

CASE STYLE: AT224-3

+RoHS Compliant The +Suffix identifies RoHS Compliance. See our web site for RoHS Compliance methodologies and qualifications



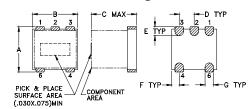
### **Maximum Ratings**

Operating Temperature	-20°C to 85°C
Storage Temperature	-55°C to 100°C
RF Power	0.25W
DC Current	30mA
D	of the condition the condition of the

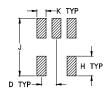
#### **Pin Connections**

PRIMARY DOT	6
PRIMARY	4
SECONDARY DOT	1
SECONDARY	3
SECONDARY CT	2

# **Outline Drawing AT224-3**



#### PCB Land Pattern



Suggested Layout, Tolerance to be within ±002

### Outline Dimensions (inch )

F	Е	D	С	В	Α
.025	.030	.050	.150	.150	.150
0.64	0.76	1.27	3.81	3.81	3.81
wt		K	J	Н	G
grams		.030	.190	.065	.028
0.10		0.76	4.83	1.65	0.71

# Config. A O SEC

#### **Features**

- suitable for tin/lead and RoHS solder systems
- wideband, 0.5 to 300 MHz usable over 0.2 to 450 MHz
- good return loss
- impedance matching
- aqueous washable

## **Applications**

• CATV

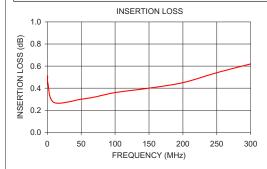
#### **Transformer Electrical Specifications**

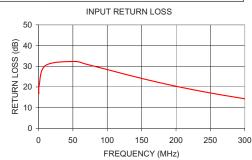
Ω <b>RATIO</b> (Secondary/Primary)	FREQUENCY (MHz)	INSERTION LOSS*		
		3 dB MHz	2 dB MHz	1 dB MHz
4	0.5-300	_	0.5-300	1.5-100

<sup>\*</sup> Insertion Loss is referenced to mid-band loss, 0.3 dB typ.

#### **Typical Performance Data**

FREQUENCY (MHz)	INSERTION LOSS (dB)	INPUT R. LOSS (dB)	
0.50 1.00 10.00 50.00 70.00 100.00 150.00 200.00 250.00 300.00	0.51 0.44 0.27 0.30 0.32 0.36 0.40 0.45 0.54 0.62	16.81 20.73 30.31 32.32 30.95 28.39 24.12 20.32 17.09 14.29	





- A. Performance and quality attributes and conditions not expressly stated in this specification document are intended to be excluded and do not form a part of this specification document.

  B. Electrical specifications and performance data contained in this specification document are based on Mini-Circuit's applicable established test performance criteria and measurement instructions.

  C. The parts covered by this specification document are subject to Mini-Circuits standard limited warranty and terms and conditions (collectively, "Standard Terms"); Purchasers of this part are entitled to the rights and benefits contained therein. For a full statement of the Standard Terms and the exclusive rights and remedies thereunder, please visit Mini-Circuits' website at www.minicircuits.com/MCLStore/terms.jsp