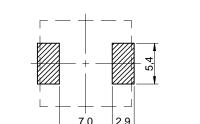
RDC is measured at these points.

## **Recommended Land Pattern: [mm]**



					1.000.000.000.000				1	
	Inductance			L	100 kHz/ 10 m	A	6.8	μH	±20%	
	Rated Curren	t		I <sub>R</sub>	ΔT = 50 K		13	Α	max.	
	Performance	Rated Curr	ent <sup>1)</sup>	I <sub>RP,40K</sub>	ΔT = 40 K		12.3	Α	max.	
	Saturation Cu	ırrent @ 10	%	I <sub>SAT,10%</sub>	ΔL/L  < 10 %		12.9	Α	typ.	
	Saturation Cu	ırrent @ 30	%	I <sub>SAT,30%</sub>	ΔL/L  < 30 %		14.2	Α	typ.	
	DC Resistanc	e		R <sub>DC</sub>	@ 20 °C		10.15	mΩ	typ.	
	DC Resistanc	е		R <sub>DC</sub>	@ 20 °C		11	mΩ	max.	
	Self Resonan	t Frequency	y	f <sub>res</sub>			42	MHz	typ.	
Carla 2:4	<sup>1)</sup> refer to IEC 62 Certificati	ion:	0	1	Compliant [/	2011/6	5/EU22015/9	621		
Scale - 2:1	RoHS Approval						65/EU&2015/8	-		
	REACh Appro						d [(EC)1907/20	006]		
	Halogen Free Halogen Free						DEC JS709B] 61249-2-21]			
<u> </u>	40 mm; P Temperature rise is highly dependent				-40 up to +75 °C -40 up to +125 °C < 40 °C ; < 75 % RH					
					ed Current: refer to IEC 62024-2, Class D (PCB Copper Widtl PCB Copper Thickness: 1000 μm) nt on many factors including PCB land pattern, trace size, an Therefore, temperature rise should be verified in application conditions.					
	CHECKED TOF	REVISION 004.000	DATE (YYYY-MM- 2021-04-0		seneral tolerance DIN ISO 2768-1m		PROJECTION METHOD		<b>.</b>	
nik eiSos GmbH & Co. KG ive Solutions 1	WE-HC	C SMT	High C	urrer	it Cube	ORDER COD	E			

**Test conditions** 

Value

Unit

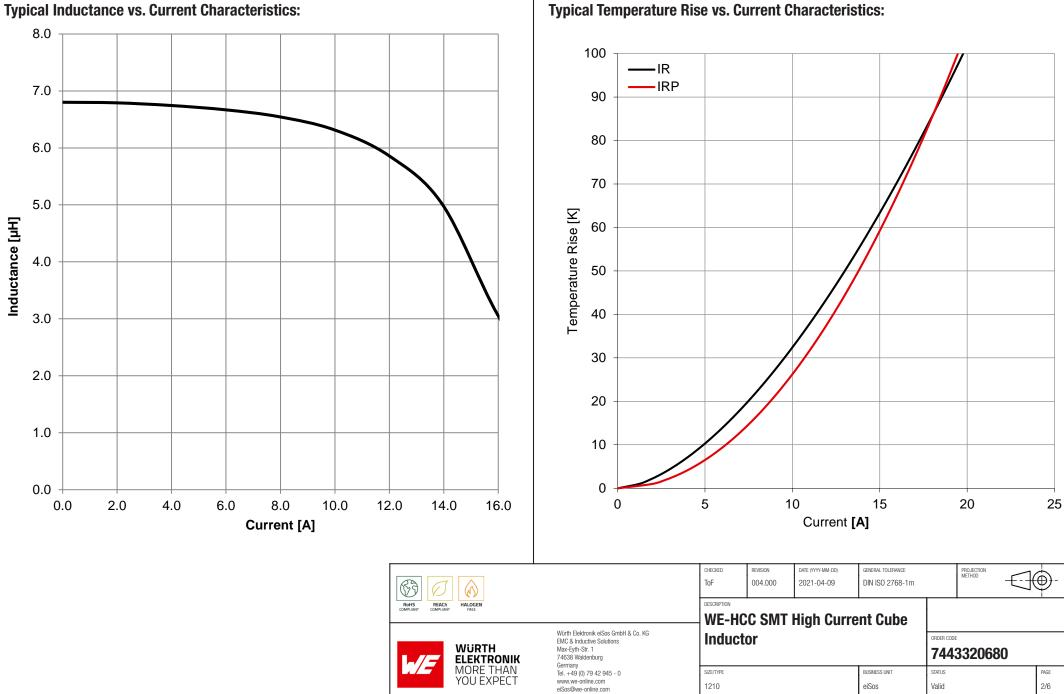
Tol.

**Electrical Properties:** 

Properties

				Performance	Rated Curre	ent <sup>1)</sup> I <sub>RP,40</sub>	$_{\rm K}$ $\Delta T = 40 \ {\rm K}$	12.3	3 A	m
3.9±0.5				Saturation C	urrent @ 109	% I <sub>SAT,10</sub>	<sub>%</sub> ΙΔL/LI < 10 %	_		t
			2.4	Saturation C	urrent @ 309	% I <sub>SAT,30</sub>	<sub>%</sub> ΙΔL/LI < 30 %	14.2	2 A	t
		K/222		DC Resistan	ce	R <sub>DC</sub>		10.1	5 mΩ	t
				DC Resistan	ce	R <sub>DC</sub>	@ 20 °C	11	mΩ	m
2,0 ±0,2		7,0	2,9	Self Resonar	nt Frequency	f <sub>res</sub>		42	MHz	z t
<u>8,6 ref.</u>				<sup>1)</sup> refer to IEC 6	2024-2-2020	)				
				Certificat	ion:					
<u>− 12,1 ±0,3</u>			Scale - 2:1	<b>RoHS</b> Approv	ıal		Compliant [	2011/65/EU&2	2015/863]	
				<b>REACh Appro</b>	oval		Conform or (	declared [(EC)1	907/2006]	
	),5	Schematic:		Halogen Free	,		Confoi	m [JEDEC JS7	09B]	
Marking	<u>9,5 ±0,5</u>			Halogen Free	,		Confor	m [IEC 61249-	2-21]	
				General F	<b>'ropertie</b>	es:				
				Ambient Terr to I <sub>R</sub> )	iperature (re	ferring	-4	0 up to +75 °	0	
			$\frown$	<b>Operating Te</b>	mperature		-4(	) up to +125 °	С	
		/ ¥ ¥	Υ \	Storage Con packaging)	ditions (in or	riginal	< 40	)°C;< 75%	RH	
	Marking			Moisture Ser	nsitivity Leve	el (MSL)		1		
				Test conditio	ns of Performa	ance Rated Curre 40 mm; PCB Cc	nt: refer to IEC 620 pper Thickness: 10	)24-2, Class D )00 µm)	(PCB Coppe	r Wid
	Scale - 2:1			Temperature proximity	rise is highly to other comp	onents. Therefore	any factors includir e, temperature rise conditions.	g PCB land pa should be veri	ttern, trace s fied in applic	ize, a ation
Product Marking:										
Marking	7443320680			CHECKED	REVISION	DATE (YYYY-MM-DD)	GENERAL TOLERANCE	DBO IECTIO	N	
Marking - Date Code	YYWW	$\bigcirc$		ToF	004.000	2021-04-09	DIN ISO 2768-1m	PROJECTIO METHOD		( )
		ROHS REACH COMPLIANT COMPLIANT FREE		DESCRIPTION			ant Orah a			i
			Würth Elektronik eiSos GmbH & Co. KG			High Curre	nt Cube			
			EMC & Inductive Solutions Max-Eyth-Str. 1 74638 Waldenburg	Induct	ior			ORDER CODE	680	
		<b>ELEKTRONIK</b> MORE THAN YOU EXPECT	Germany Tel. +49 (0) 79 42 945 - 0 www.we-online.com	SIZE/TYPE			BUSINESS UNIT	STATUS		PAGE
			www.we-online.com eiSos@we-online.com	1210			eiSos	Valid		1/6

This electronic component has been designed and developed for usage in general electronic equipment only. This product is not authorized for use in equipment where a higher safety standard and reliability standard is especially required or where a failure of the product is reasonably expected to cause severe personal injury or death, unless the parties have executed an agreement specifically governing such use. Moreover Wurth Elektronik elSos GmbH & Co KG must be information intended for use in equipment where a higher safety standard and reliability standard and reliability standard is especially required or where a failure of the product is reasonably expected to cause severe personal injury or death, unless the parties have executed an agreement specifically governing such use. Moreover Wurth Elektronik elSos GmbH & Co KG must be information intended for use in equivalent is especially required or where a failure of the product is reasonably expected to cause severe personal injury or death, unless the parties have executed an agreement specifically governing such use. Moreover Wurth Elektronik elSos GmbH & Co KG must be information network etc.. Wurth Elektronik elSos GmbH & Co KG must be information intended to use is electronic component which is used in electrical circuits there adjust high standard is especially executed an electronic component which is used in electrical circuits there are electrical circuits ther

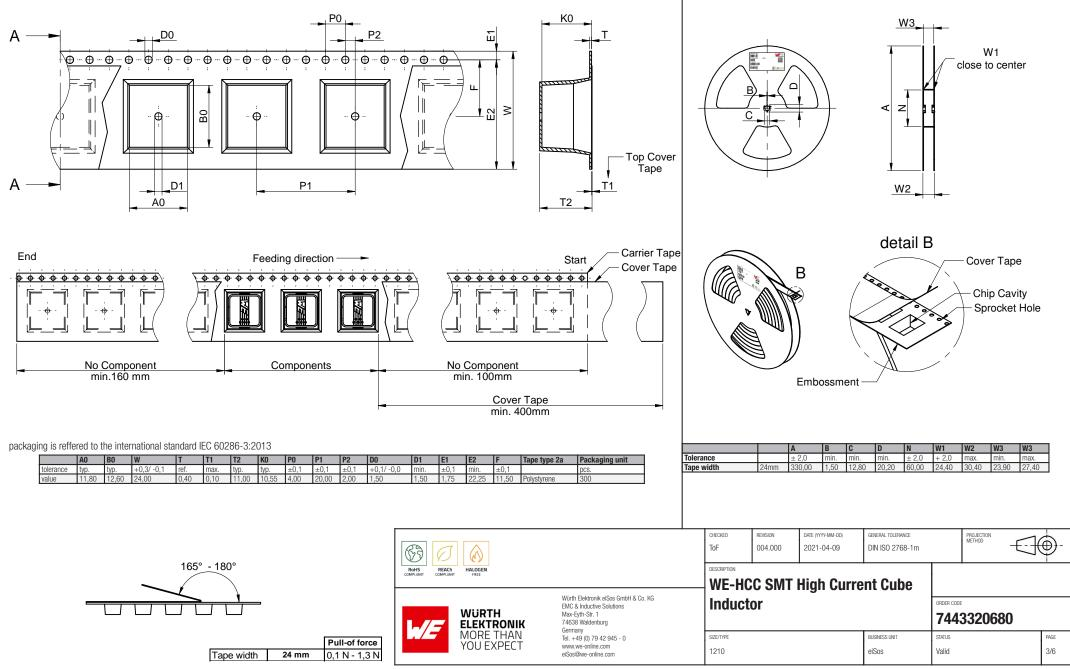


This electronic component has been designed and developed for usage in general electronic equipment only. This product is not authorized for use in equipment where a higher safety standard and reliability standard and reliability standard is especially required or where a failure of the product is reasonably expected to cause severe personal injury or death, unless the parties have executed an agreement specifically governing such use. Moreover Wurth Elektronik elSos GmbH & Co KG must be informed on every electronic component which is used in effectival crustel severation (automotive control, train control, ship control), train control, ship control, train control, ship cont

**Typical Temperature Rise vs. Current Characteristics:** 

### Packaging Specification - Tape: [mm]

### Packaging Specification - Reel: [mm]



This electronic component has been designed and developed for usage in general electronic equipment only. This product is not authorized for use in equipment where a higher safety standard and reliability standard is especially required or where a failure of the product is reasonably expected to cause severe personal injury or death, unless the parties have executed an agreement specifically governing such use. Moreover Würth Elektronik elSos GmbH & Co KG must be informed or every electronic component which is used in electrical circuits that require high standard in eliability standard and reliability evaluation (automotive control, train control, ship control), train control, ship control, train control, tra

# **Classification Reflow Profile for SMT components:**



# **Classification Reflow Soldering Profile:**

Profile Feature		Value
Preheat Temperature Min	T <sub>s min</sub>	150 °C
Preheat Temperature Max	T <sub>s max</sub>	200 °C
Preheat Time $\rm t_s$ from $\rm T_{smin}$ to $\rm T_{smax}$	t <sub>s</sub>	60 - 120 seconds
Ramp-up Rate (T <sub>L</sub> to T <sub>P</sub> )		3 °C/ second max.
Liquidous Temperature	TL	217 °C
Time $t_L$ maintained above $T_L$	tL	60 - 150 seconds
Peak package body temperature	Т <sub>р</sub>	$T_p \le T_c$ , see Table below
Time within 5°C of actual peak temperature	t p	20 - 30 seconds
Ramp-down Rate (T <sub>P</sub> to T <sub>L</sub> )		6 °C/ second max.
Time 25°C to peak temperature		8 minutes max.

refer to IPC/ JEDEC J-STD-020E

## Package Classification Reflow Temperature (T<sub>c</sub>):

Properties	Volume mm <sup>3</sup> <350	Volume mm <sup>3</sup> 350-2000	Volume mm <sup>3</sup> >2000
PB-Free Assembly I Package Thickness < 1.6 mm	260 °C	260 °C	260 °C
PB-Free Assembly   Package Thickness 1.6 mm - 2.5 mm	260 °C	250 °C	245 °C
PB-Free Assembly I Package Thickness > 2.5 mm	250 °C	245 °C	245 °C

refer to IPC/ JEDEC J-STD-020E

Reference in the second		WE-HO	High Curre	ent Cube	ORDER CODE				
<b>\/</b>	ELEKTRONIK MORE THAN YOU EXPECT	Max-Eyth-Str. 1 74638 Waldenburg Germany Tel. +49 (0) 79 42 945 - 0 www.we-online.com elSos@we-online.com	size/type 1210		BUSINESS UNIT eiSos	<b>7443</b> status Valid	32068	-	PAGE 4/6

This electronic component has been designed and developed for usage in general electronic equipment only. This product is not authorized for use in equipment where a higher safety standard and reliability standard and rel

## **Cautions and Warnings:**

# The following conditions apply to all goods within the product series of WE-HCC of Würth Elektronik eiSos GmbH & Co. KG:

#### **General:**

- This electronic component is designed and manufactured for use in general electronic equipment.
- Würth Elektronik must be asked for written approval (following the PPAP procedure) before incorporating the components into any
  equipment in fields such as military, aerospace, aviation, nuclear control, submarine, transportation (automotive control, train control,
  ship control), transportation signal, disaster prevention, medical, public information network etc. where higher safety and reliability are
  especially required and/or if there is the possibility of direct damage or human injury.
- · Electronic components that will be used in safety-critical or high-reliability applications, should be pre-evaluated by the customer.
- The component is designed and manufactured to be used within the datasheet specified values. If the usage and operation conditions
  specified in the datasheet are not met, the wire insulation may be damaged or dissolved.
- Do not drop or impact the components, the component may be damaged.
- Würth Elektronik products are qualified according to international standards, which are listed in each product reliability report. Würth
  Elektronik does not warrant any customer qualified product characteristics beyond Würth Elektronik's specifications, for its validity and
  sustainability over time.
- The responsibility for the applicability of the customer specific products and use in a particular customer design is always within the authority of the customer. All technical specifications for standard products also apply to customer specific products.

#### **Product specific:**

#### Soldering:

- The solder profile must comply with the technical product specifications. All other profiles will void the warranty.
- All other soldering methods are at the customers' own risk.
- Strong forces which may affect the coplanarity of the components' electrical connection with the PCB (i.e. pins), can damage the part, resulting in avoid of the warranty.

#### **Cleaning and Washing:**

- Washing agents used during the production to clean the customer application might damage or change the characteristics of the wire
  insulation, marking or plating. Washing agents may have a negative effect on the long-term functionality of the product.
- Using a brush during the cleaning process may break the wire due to its small diameter. Therefore, we do not recommend using a brush during the PCB cleaning process.

#### Potting:

If the product is potted in the customer application, the potting material might shrink or expand during and after hardening. Shrinking
could lead to an incomplete seal, allowing contaminants into the core. Expansion could damage the component. We recommend a
manual inspection after potting to avoid these effects.

#### **Storage Conditions:**

- A storage of Würth Elektronik products for longer than 12 months is not recommended. Within other effects, the terminals may suffer degradation, resulting in bad solderability. Therefore, all products shall be used within the period of 12 months based on the day of shipment.
- Do not expose the components to direct sunlight.
- The storage conditions in the original packaging are defined according to DIN EN 61760-2.
- The storage conditions stated in the original packaging apply to the storage time and not to the transportation time of the components.

#### Packaging:

• The packaging specifications apply only to purchase orders comprising whole packaging units. If the ordered quantity exceeds or is lower than the specified packaging unit, packaging in accordance with the packaging specifications cannot be ensured.

#### Handling:

- Violation of the technical product specifications such as exceeding the nominal rated current will void the warranty.
- Applying currents with audio-frequency signals may result in audible noise due to the magnetostrictive material properties.
- The temperature rise of the component must be taken into consideration. The operating temperature is comprised of ambient temperature and temperature rise of the component. The operating temperature of the component shall not exceed the maximum temperature specified.

These cautions and warnings comply with the state of the scientific and technical knowledge and are believed to be accurate and reliable. However, no responsibility is assumed for inaccuracies or incompleteness.

		CHECKED TOF	REVISION 004.000	DATE (YYYY-MM-DD) 2021-04-09	general tolerance DIN ISO 2768-1m		PROJECTION METHOD		€	
RokS REACH HALOGEN COMPLIANT COMPLIANT HALOGEN FREE Würth Elektronik eiSos GribH & Co. KG			WE-HCC SMT High Current Cube							
	EMC & Inductive Southans EMC & Inductive Solutions Max-Eyth-Str. 1 74638 Waldenburg Germany	Induct	or			ORDER CODE	332068	80		
MORE THAN YOU EXPECT	Tel. +49 (0) 79 42 945 - 0 www.we-online.com eiSos@we-online.com	size/type 1210			BUSINESS UNIT eiSos	status Valid		1	page 5/6	

This electronic component has been designed and developed for usage in general electronic equipment only. This product is not authorized for use in equipment where a higher safety standard and reliability standard is especially required or where a failure of the product is reasonably expected to cause severe personal injury or death, unless the parties have executed an agreement specifically governing such use. Moreover Würth Elektronik elSos GmbH & Co KG must be informed on every electronic component which is used in areas such as military, aerospace, aviation, nuclear control, ship control, ship control, train control, tra

## **Important Notes**

# The following conditions apply to all goods within the product range of Würth Elektronik eiSos GmbH & Co. KG:

#### **1. General Customer Responsibility**

Some goods within the product range of Würth Elektronik eiSos GmbH & Co. KG contain statements regarding general suitability for certain application areas. These statements about suitability are based on our knowledge and experience of typical requirements concerning the areas, serve as general guidance and cannot be estimated as binding statements about the suitability for a customer application. The responsibility for the applicability and use in a particular customer design is always solely within the authority of the customer. Due to this fact it is up to the customer to evaluate, where appropriate to investigate and decide whether the device with the specific product characteristics described in the product specification is valid and suitable for the respective customer application or not.

#### 2. Customer Responsibility related to Specific, in particular Safety-Relevant Applications

It has to be clearly pointed out that the possibility of a malfunction of electronic components or failure before the end of the usual lifetime cannot be completely eliminated in the current state of the art, even if the products are operated within the range of the specifications. In certain customer applications requiring a very high level of safety and especially in customer applications in which the malfunction or failure of an electronic component could endanger human life or health it must be ensured by most advanced technological aid of suitable design of the customer application that no injury or damage is caused to third parties in the event of malfunction or failure of an electronic component. Therefore, customer is cautioned to verify that data sheets are current before placing orders. The current data sheets can be downloaded at www.we-online.com.

#### 3. Best Care and Attention

Any product-specific notes, cautions and warnings must be strictly observed. Any disregard will result in the loss of warranty.

#### 4. Customer Support for Product Specifications

Some products within the product range may contain substances which are subject to restrictions in certain jurisdictions in order to serve specific technical requirements. Necessary information is available on request. In this case the field sales engineer or the internal sales person in charge should be contacted who will be happy to support in this matter.

#### 5. Product R&D

Due to constant product improvement product specifications may change from time to time. As a standard reporting procedure of the Product Change Notification (PCN) according to the JEDEC-Standard inform about minor and major changes. In case of further queries regarding the PCN, the field sales engineer or the internal sales person in charge should be contacted. The basic responsibility of the customer as per Section 1 and 2 remains unaffected.

#### 6. Product Life Cycle

Due to technical progress and economical evaluation we also reserve the right to discontinue production and delivery of products. As a standard reporting procedure of the Product Termination Notification (PTN) according to the JEDEC-Standard we will inform at an early stage about inevitable product discontinuance. According to this we cannot guarantee that all products within our product range will always be available. Therefore it needs to be verified with the field sales engineer or the internal sales person in charge about the current product availability expectancy before or when the product for application design-in disposal is considered. The approach named above does not apply in the case of individual agreements deviating from the foregoing for customer-specific products.

#### 7. Property Rights

All the rights for contractual products produced by Würth Elektronik eiSos GmbH & Co. KG on the basis of ideas, development contracts as well as models or templates that are subject to copyright, patent or commercial protection supplied to the customer will remain with Würth Elektronik eiSos GmbH & Co. KG does not warrant or represent that any license, either expressed or implied, is granted under any patent right, copyright, mask work right, or other intellectual property right relating to any combination, application, or process in which Würth Elektronik eiSos GmbH & Co. KG components or services are used.

#### 8. General Terms and Conditions

Unless otherwise agreed in individual contracts, all orders are subject to the current version of the "General Terms and Conditions of Würth Elektronik eiSos Group", last version available at www.we-online.com.

		CHECKED	REVISION 004.000	DATE (YYYY-MM-DD) 2021-04-09	GENERAL TOLERANCE DIN ISO 2768-1m		PROJECTION METHOD	]@-	
RoHS REACH COMPLIANT COMPLIANT	HALOGEN FREE	FREE		C SMT	High Curre		-		
Würth Elektronik eißes Grubł & Co. KG EMC & Inductive Solutions Max-Eyth-Str. 1 74538 Waldenburg Germany		Induct	or			ORDER CODE	3320680		
	MORE THAN YOU EXPECT	Germany Tel. +49 (0) 79 42 945 - 0 www.we-online.com eiSos@we-online.com	SIZE/TYPE 1210			BUSINESS UNIT eiSos	status Valid		PAGE 6/6

This electronic component has been designed and developed for usage in general electronic equipment only. This product is not authorized for use in equipment where a higher safety standard and reliability standard is especially required or where a failure of the product is reasonably expected to cause severe personal injury or death, unless the parties have executed an agreement specifically governing such use. Moreover Würth Elektronik elSos GmbH & Co KG must be informed on every electronic component which is used in entential tracium signal, advantine, transportation (automotive control, train control, ship control), train control, ship control, train control, train control, train control, ship control, train control, ship control, train control, trai